From: Dan Wilson [mailto:DWilson@wilsonengineeringservices.com]

Sent: Thursday, April 09, 2015 5:10 PM

To: Bernstein, Barbara **Subject:** RE: checking...

Barbara,

Here is the list of items. I numbered the attachments to match with the numbers below.

- 1) please highlight the temperature operating range and parameters for the temperature sensors (information provided was generic to many different temperature sensor models) Attached pdfs
- 2) please highlight or provide (as needed) the manufacturer's literature/statement on calibration requirements for flow meter and temperature sensors
- 3) please confirm and make affirmative statement that recordings will be made hourly or more frequently (probably best in letter from TAE)
- 4) please provide direct statement that all metering equipment is properly installed to manufacturer requirements (here is exact language probably best in the letter from TAE) "A statement by a professional engineer that is licensed in New Hampshire and in good standing that the project meets the metering requirements of Puc 2506 and that the meters were installed according to manufacturer's recommendation, and that the renewable energy source meets the requirements of this part."
- 5) Puc 2505.02(d)(8) requests name and contact information of the seller of the thermal equipment: Johnson Controls

John B. Sanborn
Energy Solutions Engineer
Johnson Controls, Inc.
116 Railroad Ave.
Albany, NY 12205
518-894-8669
john.b.sanborn@jci.com

I'll give you a call to confirm. Regards, Dan

Daniel A. Wilson, PE
WES Wilson Engineering Services, PC
www.wilsonengineeringservices.com



TE-6300 Series Temperature Sensors

Description

The TE-6300 Temperature Sensor line provides economical solutions for a wide variety of temperature sensing needs, including wall-mount, outdoor-air, duct, strap-mount, well-insertion, duct-averaging, and Variable Air Volume (VAV) flange-mount duct-probe applications. The TE-6300 line offers both a metal and a plastic enclosure for the most popular models.

Sensors are available in the following types:

- · 1k ohm thin-film nickel
- 1k ohm nickel averaging
- · 1k ohm thin-film platinum
- · 100 ohm platinum equivalent averaging
- · 1k ohm platinum equivalent averaging
- 2.2k (2,252) ohm thermistor
- 10k ohm thermistor, Johnson Controls® Type II

Each sensor is packaged with the necessary mounting accessories to maximize ordering and installation ease and reduce both commissioning time and cost.

Refer to the *TE-6300 Temperature Sensors Product Bulletin (LIT-216320)* for important product application information.

Features

- full line of versatile sensors supports all your temperature sensing needs from a single supplier: wall mount, outdoor air, duct probe, duct averaging, strap-mount, well insertion, and flange mount duct probe
- single assembly ordering simplifies ordering; provides a complete assembly in one box
- models featuring an integral NPT Adaptor

 increase sensor connection strength,
 which eliminates the need for a special adaptor
- models with a stainless steel sensor probe
 — protect the sensor while increasing corrosion resistance
- metal enclosure (TE-63xxM Models only)
 meets plenum requirements
- models featuring a retainer for the sensor holder — allow you to lock the sensor holder into the conduit box
- brushed stainless steel mounting plate offers a durable, aesthetically-pleasing design
- low profile flush mount design provides a tamper-proof installation ideally suited for schools, sporting complexes, retailers, prisons, and more

All TE-6300 series sensors are two-wire, passive, resistance output devices.

TE-63xxA Models

The TE-63xxA (adjustable length) models:

 provide a thermoplastic mounting flange and gland nut to adjust the length of the probe

- include two hex-head self-drilling screws for mounting
- come equipped with a 10 ft (3 m) plenum-rated cable with 1/4 in. (6.35 mm) female insulated quick-connect terminations on leads

TE-63xxF Models

The TE-63xxF (flush mount) models:

- provide a low profile when installed in an electrical box
- feature thermally isolated sensor from the wall with a foam pad
- offer a rugged stainless steel cover
- provide 22 AWG lead wires with low voltage installation

TE-63xxM Models

The TE-63xxM (metal enclosure) models:

- come with a corrosion-protected steel enclosure with a 0.88 in. (22 mm) hole for a 1/2 in. (12.7 mm) conduit fitting
- include two hex-head self-drilling screws for mounting the duct and duct averaging models
- offer (well models only) either a direct mount or 1/2-14 NPT threaded well sensor holder for mounting in TE-6300W Series thermal wells (Order the thermal well separately.)
- provide optional well sensor holders (order separately) to mount duct models in thermal wells.
- meet UL 1995 plenum use requirements
- offer optional accessory kit (order separately) to replace plastic hole plug and wiring bushing to meet International Mechanical Code (IMC) requirements

TE-63xxP Models

The TE-63xxP (plastic enclosure) models:

- provide a thermoplastic conduit box with 1/2-14 NPT female thread for connecting to conduit
- provide aluminum mounting plate and 1/2-14 NPT threaded hub mounting options for the duct and duct averaging models
- use the 1/2-14 NPT female thread to mount the Outdoor Air models directly to ridged conduit
- provide optional sensor holders (order separately) to mount duct models in thermal wells
- offer an optional accessory metal cover kit (order separately) to replace the plastic cover to meet UL 1995 plenum use requirements
- include a replaceable sensing probe on duct probe, outdoor air, and well insertion models



TE-6300 Series Temperature Sensors

TE-63x4P Wall Mount Models

The TE-63x4P (plastic enclosure) models:

- come with a white thermoplastic ventilated cover with a brushed aluminum face plate and a steel mounting plate for surface mounting
- include faceplates for both horizontal and vertical mounting
- offer an accessory mounting kit for mounting to a standard electrical box
- · offer optional covers

TE-63xS Models

The TE-63xS (Strap-Mount) models:

- provide a 1/4 in. (6.35 mm) diameter stainless steel probe without an enclosure
- include three cable ties for mounting to pipe up to 2-5/8 in. (67 mm) diameter
- come equipped with a 10 ft (3 m) plenum rated cable
- meet UL 1995 plenum use requirements
- offer an accessory mounting kit for mounting to a pipe up to 11 in. (280 mm) diameter

TE-63xxV Models

The TE-63xxV (VAV flange mount) models:

- provide a stainless steel mounting flange with two hex-head self-drilling mounting screws
- come equipped with a 10 ft (3 m) plenum rated cable with 1/4 in. (6.35 mm) female insulated quick-connect terminations on leads
- · meet UL 1995 plenum use requirements

Repair Information

If the TE-6300 Series Temperature Sensor fails to operate within its specifications, refer to the *TE-6300 Series Temperature Sensors Product Bulletin (LIT-216320)* for a list of repair parts available.



TE-6300 Series Temperature Sensors (Continued)

Selection Charts

Sensor	Mounting Styl	le Probe Length in. (mm)	Product Code Number
Nickel	Adjustable ¹	8 (203)	TE-6311A-1
(1k ohm)	Averaging	8 ft (2.4 m)	TE-6315M-1
			TE-6315V-2 ¹
		17 ft (5.2 m)	TE-6316M-1
			TE-6316V-2 ¹
	Duct	4 (102)	TE-631GM-1
		8 (203)	TE-6311M-1
			TE-6311P-1
		18 (457)	TE-631JM-1
	Flange	4 (102)	TE-631GV-2
		8 (203)	TE-6311V-2
	Flush	N/A	TE-6310F-0
			TE-6310F-1
	Outdoor Air	3 (76)	TE-6313P-1
	Strap-Mount	3 (76)	TE-631S-1
	Wall ²	N/A	TE-6314P-1
	Well	6 (152)	TE-631AM-2
		8 (203)	TE-6312M-1
Platinum	Adjustable	8 (203)	TE-6351-A
(1k ohm)	Duct	4 (102)	TE-635GM-1
		8 (203)	TE-6351M-1
			TE-6351P-1
		18 (457)	TE-635JM-1
	Flange	4 (102)	TE-635GV-2
		8 (203)	TE-6351V-2
	Flush	N/A	TE-6350F-0
			TE-6350F-1
	Strap-Mount	3 (76)	TE-635S-1
	Outdoor Air	3 (76)	TE-6353P-1
	Wall ²	N/A	TE-6324P-1
	Well	6 (152)	TE-635AM-2
		8 (203)	TE-6352M-1

Sensor	Mounting Style	Probe Length in. (mm)	Product Code Number
Platinum	1k ohm	10 ft (3 m)	TE-6327P-1
Equivalent	Averaging ¹	20 ft (6.1 m)	TE-6328P-1
	100 ohm	10 ft (3 m)	TE-6337P-1
	Averaging ¹	20 ft (6.1 m)	TE-6338P-1
Thermistor	Adjustable	8 (203)	TE-6341A-1
(2.2k ohm)	Duct	8 (203)	TE-6341P-1
	Flange	4 (102)	TE-634GV-2
		8 (203)	TE-6341V-2
	Outdoor Air	3 (76)	TE-6343P-1
	Wall ²	N/A	TE-6344P-1
	Well	8 (203)	TE-6342M-1
		6 (152)	TE-634AM-2
Thermistor	Adjustable	8 (203)	TE-6361A-1
(10k ohm) Type II	Duct	4 (102)	TE-636GM-1
		8 (203)	TE-6361M-1
			TE-6361P-1
		18 (457)	TE-636JM-1
	Flange	4 (102)	TE-636GV-2
		8 (203)	TE-6361V-2
	Flush	N/A	TE-6360F-0
			TE-6360F-1
	Outdoor Air	3 (76)	TE-6363P-1
	Strap-Mount	3 (76)	TE-636S-1
	Well	6 (152)	TE-636AM-2
		8 (203)	TE-6362M-1

Two TE-6001-8 Element Holders come with the platinum equivalent averaging sensors. Order separately to use with a nickel averaging sensor.

Optional Accessories

Product Code Number	Description
F-1000-182	Thermal Conductive Grease for element wells (8 oz.)
T-4000-xxxx	Wall Mount Cover
T-4000-119	Allen Head Tool for Wall Mount Cover Screws (order in multiples of 30)
TE-1800-9600	Mounting Hardware for mounting the wall mount unit to a wall box
TE-6001-8	Element Holder for mounting an averaging sensor (order in multiples of 10)
TE-6001-13	Metal Cover and Gasket Kit (5 per package)
TE-6300-101	12 in. (305 mm) (1k ohm) Nickel Probe (cut to an appropriate length) ¹
TE-6300-105	12 in. (305 mm) (1k ohm) Platinum Class A Probe (cut to an appropriate length) ¹
TE-6300-103	1/2-14 NPT Plastic Sensor Holder without retainer (order in multiples of 10)
TE-6300-104	12 in. (305 mm) (2.2k ohm) Thermistor Probe (cut to an appropriate length) ¹
TE-6300-613	IMC Kit, Metal Knockout Plug, Metal Clamp Connector (order in multiples of 10)
TE-6300-614	Cable Tie Mounting Kit, 0.50 to 2.625 in. (12.7 to 66.7 mm) Bundle Diameter (10 per package)
TE-6300-615	Cable Tie Mounting Kit, 11 in. (280 mm) Max Bundle Diameter
TE-6300-616	8 in. (203 mm) 1k ohm Platinum Class A Probe
TE-6300-617	3 in. (76 mm) 1k ohm Platinum Class A Probe
TQ-6000-1	4 to 20 mA Output Transmitter for use with the 100 ohm platinum sensor
TE-6300W-102	6 in. (152 mm) Stainless Steel Well (direct mount)
TE-6300W-101	6 in. (152 mm) Brass Well (direct mount with thermal grease included)
TE-6300W-110	8 in. (203 mm) Stainless Steel Well

^{1.} Cut 12 in. probes to a minimum of 3 in. (76 mm).

Order the TE-1800-9600 Mounting Hardware separately to mount the wall unit to a wallbox.



TE-6300 Series Temperature Sensors (Continued)

T-4000 Covers Available for the Wall Mount TE-63x4P Series

Product Code Number	Horizontal Johnson Controls Logo	Vertical Johnson Controls Logo	Thermometer, with °F/°C Scale	Faceplate/Cover Color
T-4000-2138 ¹				Brushed Aluminum/Beige
T-4000-2139				
T-4000-2140	•			
T-4000-2144		•		
T-4000-2639				Brown and Gold/Beige
T-4000-2640				
T-4000-2644		•		
T-4000-3139				Brushed Aluminum/White
T-4000-3140				
T-4000-3144				

^{1.} Without Johnson Controls logo

Technical Specifications

	TE-630	0 Series Temperature Sensors (Part 1 of 2)
Sensor Reference	1k ohm Nickel	1k ohms at 70°F (21°C)
Resistance	1k ohm Nickel Averaging	
	1k ohm Platinum	1k ohms at 32°F (0°C)
	100 ohm Platinum Averaging	100 ohms at 32°F (0°C)
	1k ohm Platinum Averaging	1k ohms at 32°F (0°C)
	2.2k ohm Thermistor	2,252 ohms at 77°F (25°C)
	10k ohm Thermistor	10.0k ohms at 77°F (25°C)
Sensor Accura	1k ohm Nickel	±0.34F° at 70°F (±0.19C° at 21°C)
	1k ohm Nickel Averaging	±3.4F° at 70°F (±1.9C° at 21°C)
	1k ohm Platinum Class A	±0.35F° at 70°F (±0.19C° at 21°C), DIN Class A
	1k ohm Platinum Class B	±0.73F° at 70°F (±0.41C° at 21°C), DIN Class B
	100 ohm Platinum Averaging	±1.0F°at 70°F (± 0.58C° at 21°C)
	1k ohm Platinum Averaging	
	2.2k ohm Thermistor	±0.36F° (±0.2C°) in the range: 32 to 158°F (0 to 70°C)
	10k ohm Thermistor	±0.9F° (±0.5C°) in the range: 32 to 158°F (0 to 70°C)
Sensor	1k ohm Nickel	Approximately 3 ohms/F° (5.4 ohms/C°)
Temperature Coefficient	1k ohm Nickel Averaging	
Coomoione	1k ohm Platinum	Approximately 2 ohms/F° (3.9 ohms/C°) 3850 ppm/K
	100 ohm Platinum Averaging	Approximately 0.2 ohms/F° (0.39 ohms/C°)
	1k ohm Platinum Averaging	Approximately 2 ohms/F° (3.9 ohms/C°)
	2.2k ohm Thermistor	Nonlinear, Negative Temperature Coefficient (NTC)
	10k ohm Thermistor	Nonlinear NTC, Johnson Controls Type II
Electrical	TE-63xxM	22 AWG (0.6 mm diameter) x 6 in. (152 mm) long
Connection	TE-63xxP	
	TE-63xxF	22 AWG (0.6 mm diameter) x 12 ft (3 m) braided-copper wires, low voltage insulation, half-stripped ends
	TE-63xxP Nickel Averaging	18 AWG (1.0 mm diameter) x 6 in. (152 mm) long
	TE-63xS	22 AWG (0.6 mm diameter) x 10 ft (3 m) long plenum-rated cable
	TE-63xxA, TE-63xxV	22 AWG (0.6 mm diameter) x 10 ft (3 m) long plenum-rated cable with 0.25 in. (6.35 mm) female quick-connect terminals



TE-6300 Series Temperature Sensors (Continued)

		TE-6300 Series Temperature Sensors (Part 2 of 2)
Materials	Probes	Nickel Averaging: 0.094 in. (2.4 mm) Outside Diameter (O.D.) copper tubing
		Nickel Averaging Adaptor: 0.25 in. (6.35 mm) O.D. Brass
		Platinum Averaging Probe: 0.19 in. (4.8 mm) Aluminum tubing
		All others (except Averaging): 0.25 in. (6.35 mm) O.D. Stainless Steel
	TE-63xxA	Mounting Adapter Plate and Gland: Thermoplastic
	TE-63xxF	Flush Mount: Stainless Steel
	TE-63xxM	Enclosure: Corrosion-Protected Steel
		Well Sensor Holder: 0.875 in. (22.2 mm) Hex Brass
	TE-63xxP	Conduit box and Shield: Rigid Thermoplastic
		Mounting Plate: Aluminum
		Sensor Holder: Rigid Thermoplastic
		Wall Mount Base Plate: Corrosion-Protected Steel
		Wall Mount Cover: Rigid Thermoplastic (White)
		Wall Mount Face Plate: Brushed Aluminum
	TE-63xxV	Mounting Flange: Stainless Steel
Operating Conditions	TE-63xxA	-50 to 140°F (-46 to 60°C)
Conditions	TE-63xxF	32 to 104°F (0 to 40°C)
	TE-63xxM	-50 to 220°F (-46 to 104°C)
/	TE-63xxP	Enclosure: -50 to 122°F (-46 to 50°C)
		Sensor Probe: -50 to 220°F (-46 to 104°C)
	TE-63xS	Sensor Probe: -50 to 220°F (-46 to 104°C)
	TE-63xxV	Wire Harness: -50 to 122°F (-46 to 50°C)
Shipping Weight	TE-63xxA	0.2 lb (0.09 kg)
	TE-63xxF	0.25 lb (113.4 kg)
_	TE-63xxM	Duct Averaging: 0.9 lb (0.41 kg)
	I L OOMAIN	Duct Mount: 0.4 lb (0.18 kg)
		Well Insertion: 0.5 lb (0.23 kg)
	TE-63xxP	Duct Averaging: 0.5 lb (0.23 kg)
	1 - 2 - 2 - 2 - 2 - 2 - 2 - 2 - 2 - 2 -	Duct Mount: 0.4 lb (0.18 kg)
		Outdoor Air: 0.5 lb (0.23 kg)
		Wall Mount: 0.2 lb (0.09 kg)
		Well Insertion: 0.35 lb (0.16 kg)
	TE-63xS	Strap-Mount: 0.2 lb (0.09 kg)
	TE-63xxV	Duct Averaging: 0.7 lb (0.32 kg)
		Duct Mount: 0.2 lb (0.09 kg)
Dimensions	TE-63xxA	2.17 in. (55 mm) diameter plus 4 or 8 in. (102 or 203 m) element
(H x W x D)	TE-63xxF	Flush Mount: 4-1/2 x 2-3/4 in. (114 x 70 mm)
	TE-63xxM	Duct Averaging: 1.87 x 1.87 x 1.80 in. (47.5 x 47.5 x 45.8 mm) plus 8 or 17 ft (2.4 or 5.2 m)
		element
		Duct Mount: 1.87 x 1.87 x 1.80 in. (47.5 x 47.5 x 45.8 mm) plus 4, 8, or 18 in.
		(102, 203, or 457 mm) element
		Well Insertion: 1.87 x 1.87 x 1.80 in. (47.5 x 47.5 x 45.8 mm) plus 6 or 8 in. (152 or 203 mm) element
	TE-63xxP	Duct Averaging: 5.97 x 1.38 x 2.75 in. (152 x 35 x 70 mm) plus 8, 10, 17, or 20 ft
	I L OJANI	(2.4, 3.0, 5.2, or 6.1 m) element
		Duct Mount: 5.97 x 1.38 x 2.75 in. (152 x 35 x 70 mm) plus 6 or 8 in. (152 or 203 mm) probe
		Outdoor Air: 5.97 x 3.47 x 4.46 in. (152 x 88 x 113 mm)
		Wall Mount: 2.09 x 3.12 x 1.80 in. (53 x 79 x 46 mm)
		Well Insertion: 5.97 x 1.38 x 2.75 in. (152 x 35 x 70 mm) plus 6 or 8 in. (152 or 203 mm) probe
	TE-63xS	Strap-Mount: 0.25 in. (6.35 mm) diameter x 3.00 in. (76 mm.) long
	TE-63xxV	Duct Averaging: 2.25 x 1.50 in. (57 x 38 mm) plus 8 or 17 ft (2.4 or 5.2 m) element
		Duct Mount: 2.25 x 1.50 in. (57 x 38 mm) plus 4 or 8 in. (102 or 203 m) element

TE-6300 Series Temperature Sensors

Product Bulletin

Code No. LIT-216320 Issued August 26, 2013 Supersedes April 18, 2013

Refer to the QuickLIT website for the most up-to-date version of this document.

The TE-6300 Temperature Sensor line provides economical solutions for a wide variety of temperature sensing needs, including wall-mount, outdoor-air, duct, strap-mount, well-insertion, duct-averaging, and VAV Modular Assembly (VMA) flange-mount duct-probe applications. The TE-6300 line offers both a metal and a plastic enclosure for the most popular models.

Sensors are available in the following types:

- 1k ohm thin-film nickel
- 1k ohm nickel averaging
- 1k ohm thin-film platinum
- 100 ohm platinum equivalent averaging
- 1k ohm platinum equivalent averaging
- 2.2k (2,252) ohm thermistor
- 10k ohm thermistor, Johnson Controls® Type II



Figure 1: TE-6300 Series Temperature Sensors

Each sensor is packaged with the necessary mounting accessories to maximize ordering and installation ease and reduce both commissioning time and cost.

Table 1: Features and Benefits

Features	Benefits
Full Line of Versatile Sensors	Supports all your temperature sensing needs from a single supplier: wall-mount, outdoor-air, duct, duct-averaging, strap-mount, well-insertion, and flange-mount duct-probe.
Single Assembly Ordering	Simplifies ordering; provides a complete assembly in one box.
Models Featuring an Integral NPT Adaptor	Increase sensor connection strength, which eliminates the need for a special adaptor.
Models with a Stainless Steel Sensor Probe	Protect the sensor while increasing corrosion resistance.
Metal Enclosure (TE-63xxM Models Only)	Meets plenum requirements.
Models Featuring a Retainer for the Sensor Holder	Allow you to lock the sensor holder into the conduit box.
Brushed Stainless Steel Mounting Plate	Offers a durable, aesthetically pleasing design.
Low Profile Flush Mount Design	Provides a tamper-proof installation ideally suited for schools, sporting complexes, retailers, prisons, and more.



Product Overview

IMPORTANT: The TE-6300 Series Temperature Sensors are intended to provide an input to equipment under normal operating conditions. Where failure or malfunction of the sensor could lead to personal injury or property damage to the controlled equipment or other property, additional precautions must be designed into the control system. Incorporate and maintain other devices, such as supervisory or alarm systems or safety or limit controls, intended to warn of or protect against failure or malfunction of the sensor.

All TE-6300 Series sensors are two-wire, passive, resistance-output devices.

TE-63xxA Models

The TE-63xxA (adjustable length) models:

- provide a thermoplastic mounting flange and gland nut to adjust the length of the probe
- include two hex-head self-drilling screws for mounting
- come equipped with a 10 ft (3 m) plenum-rated cable with a 2-position plug terminal block for 1/4 in. (6.35 mm) male tab terminals on 0.197 in. (5 mm) centers, for direct connection to Johnson Controls VMA controller products

TE-63xxF Models

The TE-63xxF (flush mount) models:

- provide a low profile when installed in an electrical hox
- feature thermally isolated sensor from the wall with a foam pad
- · offer a rugged stainless steel cover
- provide 22 AWG lead wires with low voltage installation

TE-63xxM Models

The TE-63xxM (metal enclosure) models:

- come with a corrosion-protected steel enclosure with a 0.88 in. (22 mm) hole for a 1/2 in. (12.7 mm) conduit fitting
- include two hex-head self-drilling screws for mounting the duct and duct averaging models
- offer (for well models only) either a direct-mount or 1/2-14 NPT threaded well sensor holder for mounting in TE-6300W Series thermowells (order the thermowell separately)

- provide optional well sensor holders (order separately) to mount duct models in thermowells
- meet UL 1995 plenum use requirements
- offer an optional accessory kit (order separately) to replace plastic hole plug and wiring bushing to meet International Mechanical Code (IMC) requirements

TE-63xxP Models

The TE-63xxP (plastic enclosure) models:

- provide a thermoplastic conduit box with
 1/2-14 NPT female thread for connecting to conduit
- provide aluminum mounting plate and 1/2-14 NPT threaded hub mounting options for the duct and duct-averaging models
- use the 1/2-14 NPT female thread to mount the Outdoor Air models directly to ridged conduit
- provide sensor holders included to mount duct models in thermowells (order thermowell separately)
- offer an optional accessory metal cover kit (order separately) to replace the plastic cover to meet UL 1995 plenum use requirements
- include a replaceable sensing probe on duct-probe, outdoor-air, and well-insertion models

TE-63x4P Wall Mount Models

The TE-63x4P (plastic enclosure) models:

- come with a white thermoplastic ventilated cover with a brushed aluminum face plate and a steel mounting plate for surface mounting
- include faceplates for both horizontal and vertical mounting
- offer an accessory mounting kit for mounting to a standard electrical box
- offer optional covers

TE-63xS Models

The TE-63xS (Strap-Mount) models:

- provide a 1/4 in. (6.35 mm) diameter stainless steel probe without an enclosure
- include three cable ties for mounting to pipe up to 2-5/8 in. (67 mm) diameter
- come equipped with a 10 ft (3 m) plenum-rated cable
- meet UL 1995 plenum use requirements

 offer an accessory mounting kit for mounting to a pipe up to 11 in. (280 mm) diameter

TE-63xxV Models

The TE-63xxV (VAV flange mount) models:

- provide a stainless steel mounting flange with two hex-head self-drilling mounting screws
- come equipped with a 10 ft (3 m) plenum-rated cable with a 2-position plug terminal block for 1/4 in. (6.35 mm) male tab terminals on 0.197 in. (5 mm) centers, for direct connection to Johnson Controls VMA controller products

• meet UL 1995 plenum use requirements

Additional Product Information

See Figure 2 for nickel and platinum sensor Resistance/Temperature (R/T) response characteristics. See Table 2 for all sensor Temperature/Resistance values.

Note: Figure 2 shows 1k ohm platinum sensor characteristic. For 100 ohm platinum sensor characteristic, divide the resistance value by 10.

See Figure 3 for 2.2k and 10k ohm thermistor sensor R/T response characteristics.

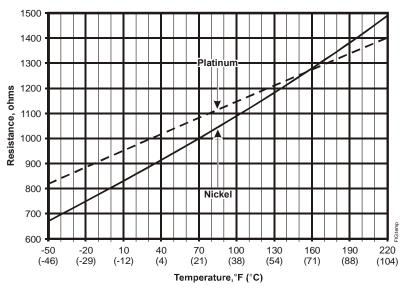


Figure 2: Nickel and Platinum Temperature Response

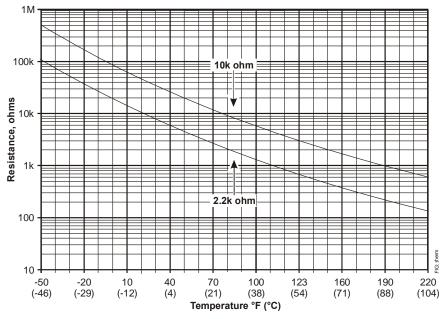


Figure 3: Thermistor Temperature Response

Table 2: Nominal Values for: Nickel (Ni), Platinum (Pt)¹, and Thermistor Sensors

Temperature		Resistance (ohms)			
°F	°C	1k Ni	1k Pt ¹	Thermistor	
				2.2k	10k
-50	-46	674	821	109,905	489,981
-40	-40	699	843	75,487	366,185
-30	-34	725	865	52,584	233,990
-20	-29	751	887	37,123	165,085
-10	-23	777	908	26,544	117,978
0	-18	803	930	19,210	85,349
10	-12	830	952	14,063	62,464
20	-7	858	974	10,408	46,221
30	-1	885	996	7,783	34,562
40	4	914	1,017	5,879	26,103
50	10	942	1,039	4,482	19,903
60	16	971	1,061	3,449	15,313
70	21	1,000	1,082	2,676	11,883
80	27	1,030	1,104	2,094	9,298
90	32	1,060	1,125	1,651	7,333
100	38	1,090	1,147	1,312	5,827
110	43	1,121	1,168	1,050	4,663
120	49	1,152	1,190	846	3,757
130	54	1,184	1,211	686	3,048
140	60	1,216	1,232	560	2,488
150	66	1,248	1,254	460	2,043
160	71	1,281	1,275	380	1,687
170	77	1,314	1,296	315	1,401
180	82	1,348	1,317	263	1,170
190	88	1,382	1,339	221	982
200	93	1,417	1,360	186	828
210	99	1,452	1,381	158	701
220	104	1,487	1,402	134	597

For 100 ohm platinum sensors, divide resistance values by 10.

Applications

Averaging Sensing

Series-parallel wiring arrangements of four (2×2) , nine (3×3) , sixteen (4×4) , or more sensors provide an average temperature reading in an area or large duct when one sensor cannot provide a representative reading. (See Figure 4.)

A series-parallel arrangement requires the same number of parallel-connected sensors as there are series-connected sensors. For example:

- with four sensors, connect two parallel legs with two sensors in series in each leg
- with nine sensors, connect three parallel legs with three sensors in series in each leg

Note: All sensors in a series-parallel network must be of the same sensor type and value. For example, use all 100 ohm platinum or all 1k ohm nickel sensors.

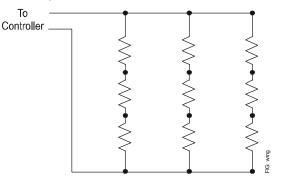
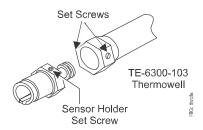


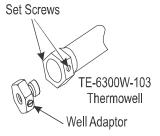
Figure 4: Nine-Sensor Series-Parallel Wiring

Installing the TE-63xAP-1 Sensor Holder



- Sensor model TE-63xAP-1
- Threadless Sensor Holder/Well Adaptor 6 in. (150 mm) probe includes well adaptor

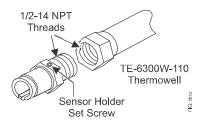
Installing the TE-63xAM-1 Well Adaptor



- Sensor model TE-63xAM-1 Threadless Well Adaptor 6 in. (150 mm) probe


- includes well adaptor

Installing the TE-63x2P-1 Sensor Holder



- Sensor model TE-63x2P-1
- 3einstrilloder i E-osx2F-1 1/2-14 NPT Threaded Sensor Holder/Well Adaptor 8 in. (200 mm) probe includes well adaptor

Installing the TE-63x2M-1 Well Adaptor



- Sensor model TE-63x2M-1 1/2-14 NPT Threaded Well Adaptor 8 in. (200 mm) probe
- includes well adaptor

For specific TE-6300 Series Temperature Sensor applications, see Table 3.

Table 3: TE-6300 Series Temperature Sensor Applications (Part 1 of 2)

Application	Nominal	Sensor Type	Application Notes
	Probe Length, in. (mm)		
Duct Probe	4 (102) 8 (203) 18 (457)	1k ohm Thin-Film Nickel 1k ohm Thin-Film Platinum 2.2k ohm Thermistor 10k ohm Thermistor Type II	 Ideal in freezer lockers or for mounting outside of the sensed area. Available with plastic enclosure, metal enclosure, flange mount, or with mounting bracket for adjustable length. Use TE-63xxM or TE-63xxV models for plenum applications. Use TE-6300-613 accessory kit with TE-63xxM models to meet IMC requirements. Use TE-6001-13 metal cover kit with TE-63xxP models to meet UL 1995 plenum requirements. Order an optional TE-63xxP model accessory: 12 in. (300 mm) probe.
Duct Averaging Element	8 ft (2.4 m) 10 ft (3 m) 17 ft (5.2 m) 20 ft (6.1 m)	1k ohm Nickel Wire 100 ohm Platinum Equivalent Wire 1k ohm Platinum Equivalent Wire	 Use to sense duct temperature where stratification can occur, such as mixed air ducts. Duct averaging models come in three styles: plastic enclosure, metal enclosure, or flange mount. Use about 1 ft (0.3 m) of sensor per sq ft (0.09 m²) of duct cross section. Use a series-parallel sensor network to cover larger ducts. Use a TE-6001-8 element holder (recommended) when installing an averaging sensor in a duct. Use TE-63xxM or TE-63xxV models for plenum applications. Use TE-6300-613 kit with TE-63xxM models to meet IMC requirements. Use the TE-6001-13 metal cover kit with TE-63xxP models to meet UL 1995 plenum requirements.
Outdoor Air	3 (76)	1k ohm Thin-Film Nickel 1k ohm Thin-Film Platinum 2.2k ohm Thermistor 10k ohm Thermistor, Type II	 Use to sense outside ambient temperature to determine efficient heating and cooling strategies. Mount the sensor out of direct sunlight and away from exhaust vents or equipment that can cause inaccurate temperature sensing.
Strap- Mount	3 (76)	1k ohm Thin-Film Nickel 1k ohm Thin-Film Platinum 10k ohm Thermistor, Type II	 Clamp the probe directly to a pipe or the device to be sensed. Mount the probe away from fans or radiant heat that can affect measurement of the sensed device. Use for plenum applications. Order an accessory mounting kit or use readily available hardware for pipe up to 11 in. (280 mm) diameter.
Wall Mount	N/A	1k ohm Thin-Film Nickel 1k ohm Thin-Film Platinum 2.2k ohm Thermistor	 Use to sense room or space temperature. Order an accessory cover with a thermometer or to match the style of existing installations. Mount the sensor on an inside wall, out of direct sunlight and away from radiant heat.
Wall Plate Flush Mount	N/A	Flush Mount 1k ohm Nickel Sensor Flush Mount 1k ohm Platinum Sensor Flush Mount 10k ohm NTC Sensor	 Flush mount 10k ohm NTC sensor: do not install the flush mount sensor in temperatures beyond 0–40°C Use copper conductors only. Refer to installation diagrams for recommended wiring lengths.

Table 3: TE-6300 Series Temperature Sensor Applications (Part 2 of 2)

Application	Nominal Probe Length, in. (mm)	Sensor Type	Application Notes
Well Insertion Probe	6 (152) 8 (203)	TE-63xxM 1k ohm Thin-Film Nickel 1k ohm Thin-Film Platinum 2.2k ohm Thermistor 10k ohm Thermistor Type II	 Metal enclosure. Mount the thermal well at an angle so condensation runs out of the well. If not possible, seal the well adaptor and wiring end of the sensor probe with RTV silicone sealant. Use TE-63xxM models to meet UL 1995 plenum use applications. No separate well adaptor to order when using recommended thermowell and sensor model combinations. Threaded sensor holder has 1/2-14 NPT threads; threadless holder accommodates setscrew-type wells. Order TE-63x2M-1, which includes 1/2-14 NPT adaptor, for TE-6300W-110 or retrofit applications of WZ-1000-2 and WZ-1000-4 thermowells. Order TE-63xAM-2 for use with direct-mount thermowells, TE-6300W-101 and TE-6300W-102. Order TE-63xAM-1, which includes threadless adaptor, for retrofit applications of TE-6300W-103 and WZ-1000-5 thermowells. Order compatible thermowells using Table 5 and Table 6.
		TE-63xxP 1k ohm Thin-Film Nickel 1k ohm Thin-Film Platinum 2.2k ohm Thermistor	 Plastic enclosure. Mount the thermal well at an angle so condensation runs out of the well. If not possible, seal the sensor holder and the wiring end of the sensor probe with RTV silicone sealant. Use TE-6001-13 metal cover kit with TE-63xxP models to meet UL 1995 plenum requirements. Use the accessory 12 in. (305 mm) probe with the TE-63xxP sensor in longer wells. No separate well adaptor to order when using recommended thermowell and sensor model combinations. Threaded sensor holder has 1/2-14 NPT threads; threadless holder accommodates setscrew-type wells. Order TE-63x2P-1, which includes 1/2-14 NPT adaptor, for TE-6300W-110 or retrofit applications of WZ-1000-2 and WZ-1000-4 thermowells. Order TE-63xAP-1, which includes threadless adaptor, for TE-6300W-103 or retrofit applications of WZ-1000-5 thermowells. Order compatible thermowells using Table 5 and Table 7.

Ordering Information

To order a TE-6300 Series temperature sensor, contact the nearest Johnson Controls representative. Specify the desired sensor product code number from Table 4 and accessories from Table 5, depending on the model. **Note:** Use the TE-63xxM or TE-63xxV model to meet plenum requirements where UL1995 rating is accepted, or replace the existing plastic cover on the TE-63xxP models with the TE-6001-13 Metal Cover Kit.

Use the TE-63xxM model and a TE-6300-613 Accessory Kit to replace the plastic bushing to meet International Mechanical Code (IMC) requirements.

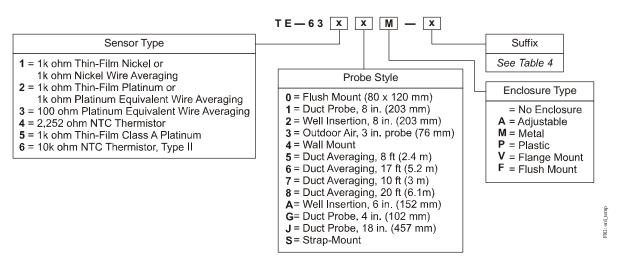


Figure 5: Ordering Template

Note: Not all possible combinations are available. See Table 4 for available models.

Table 4: Product Ordering (Part 1 of 2)

Product Sensor Mounting Probe Style Code Length in. (mm) Number Nickel Adjustable 8 (203) TE-6311A-1 (1k ohm) Averaging¹ 8 ft (2.4 m) TE-6315M-1 TE-6315P-1 TE-6315V-2 17 ft TE-6316M-1 (5.2 m) TE-6316P-1 TE-6316V-2 Duct 4 (102) TE-631GM-1 8 (203) TE-6311M-1 TE-6311P-1 18 (457) TE-631JM-1 Flange 4 (102) TE-631GV-2 8 (203) TE-6311V-2 N/A TE-6310F-0 Flush TE-6310F-1 Outdoor Air 3 (76) TE-6313P-1 3 (76) Strap-TE-631S-1 Mount Wall² N/A TE-6314P-1 TE-631AM-1³ Well 6 (152) TE-631AM-2 TE-631AP-1 8 (203) TE-6312M-1 TE-6312P-1 Platinum Adjustable 8 (203) TE-6351A-1 (1k ohm) Duct 4 (102) TE-635GM-1 8 (203) TE-6351M-1 TE-6351P-1 18 (457) TE-635JM-1 TE-635GV-2 Flange 4 (102) 8 (203) TE-6351V-2 Flush N/A TE-6350F-0 TE-6350F-1 Outdoor Air 3 (76) TE-6353P-1 3 (76) Strap-TE-635S-1 Mount Wall² N/A TE-6324P-1 6 (152) Well TE-635AM-2 TE-635AP-1 8 (203) TE-6352M-1 TE-6352P-1

Table 4: Product Ordering (Part 2 of 2)

Sensor	Mounting Style	Probe Length in. (mm)	Product Code Number
Platinum	1k ohm	10 ft (3 m)	TE-6327P-1
Equivalent	Averaging ¹	20 ft (6.1 m)	TE-6328P-1
	100 ohm	10 ft (3 m)	TE-6337P-1
	Averaging ¹	20 ft (6.1 m)	TE-6338P-1
Thermistor	Adjustable	8 (203)	TE-6341A-1
(2.2k ohm)	Duct	8 (203)	TE-6341P-1
	Flange	4 (102)	TE-634GV-2
		8 (203)	TE-6341V-2
	Outdoor Air	3 (76)	TE-6343P-1
	Wall ²	N/A	TE-6344P-1
	Well	6 (152)	TE-634AM-2
		8 (203)	TE-6342M-1
Thermistor	Adjustable	8 (203)	TE-6361A-1
(10k ohm) Type II	Duct	4 (102)	TE-636GM-1
"		8 (203)	TE-6361M-1
			TE-6361P-1
		18 (457)	TE-636JM-1
	Flange	4 (102)	TE-636GV-2
		8 (203)	TE-6361V-2
	Flush	N/A	TE-6360F-0
			TE-6360F-1
	Outdoor Air	3 (76)	TE-6363P-1
	Strap- Mount	3 (76)	TE-636S-1
	Well	6 (152)	TE-636AM-2
		8 (203)	TE-6362M-1

- Two TE-6001-8 Element Holders come with the platinum equivalent averaging sensors. Order separately to use with a nickel averaging sensor.
- Order the TE-1800-9600 Mounting Hardware separately to mount the wall unit to a wallbox.
- TE-631AM-1 includes TE-6300-612 brass threadless well adaptor for retrofit to TE-6300W-103 or WZ-1000-5 thermowells.

Table 5: Optional Accessories¹

Product Code Number	Description
F-1000-182	Thermal Conductive Grease for Element Wells (8 oz. [.23 kg])
T-4000-xxxx	Wall Mount Cover (see Table 9)
T-4000-119	Allen Head Tool for Wall Mount Cover Screws (order in multiples of 30)
TE-1800-9600	Mounting Hardware for Mounting the Wall Mount Unit to a Wall Box
TE-6001-8	Element Holder for Mounting an Averaging Sensor (order in multiples of 10)
TE-6001-13	Metal Cover and Gasket Kit (5 per package)
TE-6300-101	12 in. (305 mm) (1k ohm) Nickel Probe (cut to an appropriate length) ²
TE-6300-105	12 in. (305 mm) (1k ohm) Platinum Class A Probe (cut to an appropriate length) ²
TE-6300-103	1/2-14 NPT Plastic Sensor Holder without retainer (order in multiples of 10)
TE-6300-104	12 in. (305 mm) (2.2k ohm) Thermistor Probe (cut to an appropriate length) ²
TE-6300-613	IMC Kit, Metal Knockout Plug, Metal Clamp Connector (order in multiples of 10)
TE-6300-614	Cable Tie Mounting Kit, 0.50 to 2.625 in. (12.7 to 66.7 mm) Bundle Diameter (10 per package)
TE-6300-615	Cable Tie Mounting Kit, 11 in. (280 mm) Maximum Bundle Diameter
TQ-6000-1	4 to 20 mA Output Transmitter for Use With the 100 ohm Platinum Sensor
TE-6300W-101	Thermowell, brass with copper bulb, 2.38 in. (60.5 mm) immersion depth, with thermal grease, direct mount, no adaptor required, for use with 6 in. (150 mm) probe model TE-63xAM-2
TE-6300W-102	Thermowell, stainless steel, 2.38 in. (60.5 mm) immersion depth, without thermal grease, direct mount, no adaptor required, for use with 6 in. (150 mm) probe model TE-63xAM-2
TE-6300W-103	Thermowell, brass with copper bulb, 2.38 in. (60.5 mm) immersion depth, with thermal grease, threadless adaptor required, for use with 6 in. (150 mm) probe models TE-63xAM-1 (adaptor included) and TE-63xAP-1 (adaptor included)
TE-6300W-110	Thermowell, stainless steel, 4.50 in. (114.3 mm) immersion depth, without thermal grease, 1/2-14 NPT adaptor required, for use with 8 in. (200 mm) probe models TE-63x2M-1 (adaptor included) and TE-63x2P-1 (adaptor included)

For accessory usage, see Table 6, Table 7, and Table 8. Cut 12 in. (305 mm) probes to a minimum of 3 in. (76 mm).

Table 6: Typical Accessory and Replacement Part Usage for TE-6300M Models

Product Code Number	Description	TE-6311M-1	TE-6312M-1	TE-6315M-1		TE-631AM-1	TE-631AM-2	TE-631GM-1	TE-631JM-1	TE-6351M-1	TE-6352M-1	TE-635AM-2	TE-635GM-1	TE-635JM-1	TE-6361M-1	TE-6362M-1	TE-636AM-2	TE-636GM-1	TE-636JM-1	TE-634AM-2
TE-6001-8	Averaging Bracket			Х	Χ															
TE-6300-611	Well Adaptor, Brass, 1/2-14 NPT, for use with TE-6300W-110 (replacement part, included with TE-63x2M-1)		X								X					X				
TE-6300-612	Well Adaptor, Brass, Threadless, for use with TE-6300W-103 (included with TE-631AM-1)					X	Х					X					X			X
TE-6300-613	IMC Kit with Metal Plugs	Χ	Χ	Х	Χ	Χ	Х	Χ	Χ	Χ	Χ	Χ	Χ	Χ	Χ	Χ	Χ	Χ	Χ	Χ
TE-6300W-101	Thermowell, Brass with Copper Bulb, 2.38 in. (60.5 mm) immersion depth, with thermal grease included, direct mount, no adaptor required, for use with 6 in. (150 mm) probe						Х					X					X			X
TE-6300W-102	Thermowell, Stainless Steel, 2.38 in. (60.5 mm) immersion depth, without thermal grease, direct mount, no adaptor required, for use with 6 in. (150 mm) probe						Х					X					X			X
TE-6300W-103	Thermowell, Brass with Copper Bulb, 2.38 in. (60.5 mm) immersion depth, thermal grease included, threadless adaptor required, for use with 6 in. (150 mm) probe (TE-631AM-1 includes adaptor)					X														
TE-6300W-110	Thermowell, Stainless Steel, 4.50 in. (114.3 mm) immersion depth, without thermal grease, 1/2-14 NPT adaptor required, for use with 8 in. (200 mm) probe (TE-63x2M-1 includes adaptor)		Х								X					X				

Note: Direct-mount thermal wells TE-6300W-101 and TE-6300W-102 can be used only with the TE-6300M sensors.

Table 7: Typical Accessory and Replacement Part Usage for TE-6300P Models

Product Code Number	Description	7	7	7	7	7	7	7-1	-1	-1	-	7	-1	-	-1	7	7	7	-1	-1	7	7
Number		TE-6311P-1	TE-6312P	TE-6313P	TE-6314P	TE-6315P	TE-6316P	TE-631AF	TE-6324P	TE-6327P-1	TE-6328P	TE-6337P	TE-6338P	TE-6341P	TE-6343P	TE-6344P	TE-6351P	TE-6352P	TE-6353P	TE-635AF	TE-6361P	TF-6363P
T-4000-119	Allen Head Tool				Χ				Χ							Χ						_
TE-1800-9600	Mounting Hardware				Х				Х							Χ						
TE-6001-8	Averaging Bracket					Х	Х			Х	Χ	Χ	Χ									
TE-6001-13	Metal Cover Kit	Х	Х	Χ		Х	Х	Х		Х	Χ	Χ	Χ	Χ	Χ		Χ	Χ	Χ	Χ	Χ	Х
TE-6300-101	12 in. (305 mm), 1k ohm Nickel Probe	Х																				
TE-6300-104	12 in. (305 mm), 2.2k ohm Thermistor Probe													Χ								
TE-6300-105	12 in. (305 mm), 1k ohm Platinum Class A Probe																Χ					
TE-6300-601	8 in. (203 mm), 1k ohm Nickel Probe	Х																				
TE-6300-603	3 in. (76 mm), 1k ohm Nickel Probe			Χ																		
TE-6300-605	Sensor Holder/Well Adaptor, Plastic, 1/2-14 NPT, for use with TE-6300W-110 (replacement part, included with TE-63xxP-1)	X	X			Х	Х			X	Х	X	X	X			X	X			X	
TE-6300-606	8 in. (203 mm), 2.2k ohm Thermistor Probe													Χ								
TE-6300-607	3 in. (76 mm), 2.2k ohm Thermistor Probe														Χ							
TE-6300-609	Sensor Holder/Well Adaptor, Plastic, Threadless, for use with TE-6300W-103 (replacement part, included with TE-63xAP-1)							Х												X		
TE-6300-616	8 in. (203 mm), 1k ohm Platinum Class A Probe																Χ				-	
TE-6300-617	3 in. (76 mm), 1k ohm Platinum Class A Probe																		X			
TQ-6000-1	4 to 20 mA Output Transmitter											Χ	Χ									
Thermowells																						
F-1000-182	Thermal Conductive Compound, 8 oz. Container		Х					Х										X		X		
TE-6300W-103	Thermowell, Brass with Copper Bulb, 2.38 in. (60.5 mm) immersion depth, thermal grease included, threadless adaptor required, for use with 6 in. (150 mm) probe (TE-63xAP-1 includes adaptor)							X												Х		
TE-6300W-110	Thermowell, Stainless Steel, 4.50 in. (114.3 mm) immersion depth, without thermal grease, 1/2-14 NPT adaptor required, for use with 8 in. (200 mm) probe (TE-63x2P-1 includes adaptor)		X															Х				

Note: Direct-mount thermal wells TE-6300W-101 and TE-6300W-102 can be used only with the TE-6300M sensors.

Table 8: Typical Accessory and Replacement Part Usage for TE-63xS Models

Product Code Number	Description
F-1000-182	Thermal Conductive Grease for element wells (8 oz.)
TE-6300-614	Cable Tie Mounting Kit, 0.50 to 2.625 in. (12.7 to 66.7 mm) Bundle Diameter (10 per package)
TE-6300-615	Cable Tie Mounting Kit, 11 in. (280 mm) Maximum Bundle Diameter

Table 9: T-4000 Covers Available for the Wall-Mount TE-63x4P Series

Product Code Number	Horizontal Johnson Controls Logo	Vertical Johnson Controls Logo	Thermometer, with °F/°C Scale	Faceplate/Cover Color
T-4000-2138 ¹				Brushed Aluminum/Beige
T-4000-2139	X			
T-4000-2140	X		X	
T-4000-2144		X		
T-4000-2639	X			Brown and Gold/Beige
T-4000-2640	X		X	
T-4000-2644		X		
T-4000-3139	X			Brushed Aluminum/White
T-4000-3140	X		X	
T-4000-3144		Х		

^{1.} Without Johnson Controls logo

Repair Information

If the TE-63xxA, TE-63xxM, TE-63xS, or TE-63xxV Series temperature sensor fails to operate within its specifications, replace the unit. For a replacement temperature sensor, see Table 4 and contact the nearest Johnson Controls representative. For a replacement sensor probe for TE-63xxP duct, well, and outdoor-air models, see Table 10.

Table 10: Replacement Parts

Product Code Number)	Description
TE-6300-601	8 in. (203 mm), 1k ohm Nickel Probe
TE-6300-616	8 in. (203 mm), 1k ohm Platinum Class A Probe
TE-6300-603	3 in. (76 mm), 1k ohm Nickel Probe
TE-6300-617	3 in. (76 mm), 1k ohm Platinum Class A Probe
TE-6300-605	1/2-14 NPT Threaded Plastic Sensor Holder with Retainer (10 per package)
TE-6300-606	8 in. (203 mm), 2.2k ohm Thermistor Probe
TE-6300-607	3 in. (76 mm), 2.2k ohm Thermistor Probe
TE-6300-609	Threadless Plastic Sensor Holder with Retainer (10 per package)
TE-6300-611	1/2-14 NPT Threaded Brass Sensor Holder (Order in multiples of 10)
TE-6300-612	Threadless Brass Sensor Holder (Order in multiples of 10)

Technical Specifications

TE-6300 Series Temperature Sensors (Part 1 of 3)

Sensor	1k ohm Nickel	k ohms at 70°F (21°C)
Reference Resistance	1k ohm Nickel Averaging	
rtoolotarioo	1k ohm Platinum	1k ohms at 32°F (0°C)
	100 ohm Platinum Averaging	100 ohms at 32°F (0°C)
	1k ohm Platinum Averaging	1k ohms at 32°F (0°C)
	2.2k ohm Thermistor	2,252 ohms at 77°F (25°C)
	10k ohm Thermistor	10.0k ohms at 77°F (25°C)
Sensor <	1k ohm Nickel	±0.34F° at 70°F (±0.19C° at 21°C)
Accuracy	1k ohm Nickel Averaging	±3.4F° at 70°F (±1.9C° at 21°C)
	1k ohm Platinum Class A	±0.35F° at 70°F (±0.19C° at 21°C), DIN Class A
	1k ohm Platinum Class B	±0.73F° at 70°F (±0.41C° at 21°C), DIN Class B
	100 ohm Platinum Averaging	±1.0F°at 70°F (±0.58C° at 21°C)
	1k ohm Platinum Averaging	
	2.2k ohm Thermistor	±0.36F° (±0.2C°) in the range: 32 to 158°F (0 to 70°C)
	10k ohm Thermistor	±0.9F° (±0.5C°) in the range: 32 to 158°F (0 to 70°C)
Sensor	1k ohm Nickel	Approximately 3 ohms/F° (5.4 ohms/C°)
Temperature Coefficient	1k ohm Nickel Averaging	
(see Table 2)	1k ohm Platinum	Approximately 2 ohms/F° (3.9 ohms/C°) 3,850 ppm/K
	100 ohm Platinum Averaging	Approximately 0.2 ohms/F° (0.39 ohms/C°)
	1k ohm Platinum Averaging	Approximately 2 ohms/F° (3.9 ohms/C°)
	2.2k ohm Thermistor	Nonlinear, Negative Temperature Coefficient (NTC)
	10k ohm Thermistor	Nonlinear NTC, Johnson Controls Type II
Electrical	TE-63xxM	22 AWG (0.6 mm diameter) x 6 in. (152 mm) long
Connection	TE-63xxP	
	TE-63xxF	22 AWG (0.6 mm diameter) x 12 ft (3 m) braided copper wires, low voltage insulation, half-stripped ends
	TE-63xxP Nickel Averaging	18 AWG (1.0 mm diameter) x 6 in. (152 mm) long
	TE-63xS	22 AWG (0.6 mm diameter) x 10 ft (3 m) long plenum-rated cable
	TE-63xxA, TE-63xxV	22 AWG x 10 ft (3 m) long plenum-rated cable, with 2-position plug terminal block for 1/4 in. (6.35 mm) male tab terminals on 0.197 in. (5 mm) centers

TE-6300 Series Temperature Sensors (Part 2 of 3)

Materials	Probes	Nickel Averaging:	0.094 in. (2.4 mm) Outside Diameter (O.D.)				
Waterials	110003	Note: 7 Weraging.	copper tubing				
		Nickel Averaging Adaptor:	0.25 in. (6.35 mm) O.D. Brass				
		Platinum Averaging Probe:	0.19 in. (4.8 mm) Aluminum tubing				
		All Others (except Averaging	g):0.25 in. (6.35 mm) O.D. Stainless Steel				
	TE-63xxA	Mounting Adaptor Plate					
		and Gland:	Thermoplastic				
	TE-63xxF	Flush Mount:	Stainless Steel				
	TE-63xxM	Enclosure:	Corrosion-Protected Steel				
		Well Sensor Holder:	0.875 in. (22.2 mm) Hex Brass				
	TE-63xxP	Conduit box and Shield:	Rigid Thermoplastic				
		Mounting Plate:	Aluminum				
		Sensor Holder:	Rigid Thermoplastic				
		Wall Mount Base Plate:	Corrosion-Protected Steel				
		Wall Mount Cover:	Rigid Thermoplastic (White)				
		Wall Mount Face Plate:	Brushed Aluminum				
	TE-63xxV	Mounting Flange:	Stainless Steel				
Operating	TE-63xxA		-50 to 140°F (-46 to 60°C)				
Conditions	TE-63xxF	Temperature Limits:	32 to 104°F (0 to 40°C)				
	TE-63xxM		-50 to 220°F (-46 to 104°C)				
	TE-63xxP	Enclosure:	-50 to 122°F (-46 to 50°C)				
		Sensor Probe:	-50 to 220°F (-46 to 104°C)				
	TE-63xS	Sensor Probe:	-50 to 220°F (-46 to 104°C)				
	TE-63xxV	Wire Harness:	-50 to 122°F (-46 to 50°C)				
Shipping	TE-63xxA		0.2 lb (0.09 kg)				
Weight	TE-63xxF		0.25 lb (113.4 kg)				
	TE-63xxM	Duct Averaging:	0.9 lb (0.41 kg)				
		Duct Mount:	0.4 lb (0.18 kg)				
		Well Insertion:	0.5 lb (0.23 kg)				
	TE-63xxP	Duct Averaging:	0.5 lb (0.23 kg)				
		Duct Mount:	0.4 lb (0.18 kg)				
		Outdoor Air:	0.5 lb (0.23 kg)				
		Wall Mount:	0.2 lb (0.09 kg)				
		Well Insertion:	0.35 lb (0.16 kg)				
	TE-63xS	Strap-Mount:	0.2 lb (0.09 kg)				
	TE-63xxV	Duct Averaging:	0.7 lb (0.32 kg)				
		Duct Mount:	0.2 lb (0.09 kg)				
	1	L					

TE-6300 Series Temperature Sensors (Part 3 of 3)

Dimensions (H x W x D)	TE-63xxA		2.17 in. (55 mm) diameter plus 4 or 8 in. (102 or 203 m) element					
	TE-63xxF	Flush Mount:	4-1/2 x 2-3/4 in. (114 x 70 mm)					
	TE-63xxM	Duct Averaging:	1.87 x 1.87 x 1.80 in. (47.5 x 47.5 x 45.8 mm) plus 8 or 17 ft (2.4 or 5.2 m) element					
		Duct Mount:	1.87 x 1.87 x 1.80 in. (47.5 x 47.5 x 45.8 mm) plus 4, 8, or 18 in. (102, 203, or 457 mm) element					
		Well Insertion:	1.87 x 1.87 x 1.80 in. (47.5 x 47.5 x 45.8 mm) plus 6 or 8 in. (152 or 203 mm) element					
	TE-63xxP	Duct Averaging:	5.97 x 1.38 x 2.75 in. (152 x 35 x 70 mm) plus 8, 10, 17, or 20 ft (2.4, 3.0, 5.2, or 6.1 m) element					
		Duct Mount:	5.97 x 1.38 x 2.75 in. (152 x 35 x 70 mm) plus 6 or 8 in. (152 or 203 mm) probe					
		Outdoor Air:	5.97 x 3.47 x 4.46 in. (152 x 88 x 113 mm)					
		Wall Mount:	2.09 x 3.12 x 1.80 in. (53 x 79 x 46 mm)					
		Well Insertion:	5.97 x 1.38 x 2.75 in. (152 x 35 x 70 mm) plus 6 or 8 in. (152 or 203 mm) probe					
	TE-63xS	Strap-Mount:	0.25 in. (6.4 mm) diameter x 3.00 in. (76 mm) long					
	TE-63xxV	Duct Averaging:	2.25 x 1.50 in. (57 x 38 mm) plus 8 or 17 ft (2.4 or 5.2 m) element					
		Duct Mount:	2.25 x 1.50 in. (57 x 38 mm) plus 4 or 8 in. (102 or 203 m) element					

The performance specifications are nominal and conform to acceptable industry standards. For application at conditions beyond these specifications, consult the local Johnson Controls office. Johnson Controls, Inc. shall not be liable for damages resulting from misapplication or misuse of its products.



Building Efficiency

507 E. Michigan Street, Milwaukee, WI 53202

Metasys® and Johnson Controls® are registered trademarks of Johnson Controls, Inc. All other marks herein are the marks of their respective owners. © 2013 Johnson Controls, Inc.

FLOW METER



CERTIFICATE OF CALIBRATION

CALIBRATION, INSTALLATION & CONFIGURATION DATA for NON-ISOLATED ANALOG OUTPUT FLOW METERS Model F-1210 Serial No 268432

INSTALLATION DATA

Flow Meter Length: 16.000"

Gage Length: 12.813"

Overall Length:

18.250"

CONFIGURATION DATA

Wetted Metal Components: Brass

Temperature: Hi-Temp

Type of Enclosure:

Weather Tight

Peripheral Equipment:

CALIBRATION DATA

Model: F-1210 Serial No: 268432

Pipe Size: 3"

Pipe Type: Schedule 40 Carbon Steel

MCU Code: 12.130

Frequency Output Meter Factor: 33.95 Pulses Per Gallon

Analog Output Range: 0 - 150 GPM

Voltage: 0-10VDC

Current: 4-20 mA

Typical Flow Rate: Not Provided

Meter Tag Information:

Calibrated By:

Date: 11/04/2014

ONICON Incorporated certifies that this flow meter was calibrated against a primary standard accurate to within 0.1% and traceable to the U.S. National Institute Of Standards And Technology (NIST).

11451 Belcher Road South, Largo, Florida 33773 Tel (727) 447-6140 Fax (727) 442-5699



HVAC, Plumbing, and Piping Systems Design HVAC Systems Commissioning

Thomas Engineering Associates, P.C. PO Box 1420, 4429 Main St., 2B Waitsfield, Vermont 05673

www.TEA-VT.com

Tel: (802) 316-8888 Fax: (802) 583-1054

April 9, 2015

John Sanborn Johnson Controls, Inc. 116 Railroad Ave. Albany, NY 12205

RE:

Mascoma Schools

BTU Meters installations Certification

John,

This is provide the requested confirmations to outstanding items that came up during the TREC review.


Item 3. As seen in the attached trend example, the readings are recorded in at least 1 hour intervals. They are recorded in 10 minute intervals for this project's buildings.

Item 4. As a professional engineer licensed and in good standing in the State of New Hampshire, I hereby state that the project meets the metering requirements of PUC 2506, that the meters were installed according to the manufacturer's recommendations, and that the renewable energy source meets the requirements of this part.

Please let me know if there are anything further required.

Yours truly, Glenn R Thomas, PE

Thomas Engineering Associates, PC



	Pellet Boiler Return Temp	Pellet Boiler Supply Temp	Hot Water Flow		
Time	EE-HWS.PBR-T.Trend - Present Value (degF)	EE-HWS.PBS-T.Trend - Present Value (degF)	EE-HWS.HW- F.Trend - Present Value (gpm)	Delta T Pellet	BTU/hr Pellet
12/30/14 9:50:00 AM EST	154	158	204	4.04	68,774
12/30/14 10:00:00 AM EST	152	156	204	4.02	68,298
12/30/14 10:10:00 AM EST	151	155	204	4.30	73,239
12/30/14 10:20:00 AM EST	150	154	205	4.30	73,620
12/30/14 10:30:00 AM EST	149	153	204	4.59	78,130
12/30/14 10:40:00 AM EST	148	153	203	4.58	77,670
12/30/14 10:50:00 AM EST	146	150	204	3.61	61,380
12/30/14 11:00:00 AM EST	145	149	204	3.91	66,431
12/30/14 11:10:00 AM EST	144	149	203	4.20	70,979
12/30/14 11:20:00 AM EST	144	148	203	4.50	76,340
12/30/14 11:30:00 AM EST	144	148	204	4.50	76,458
12/30/14 11:40:00 AM EST	149	152	203	2.67	45,170
12/30/14 11:50:00 AM EST	167	167	203	12	-
12/30/14 12:00:00 PM EST	165	167	202	2.77	46,671
12/30/14 12:10:00 PM EST	161	165	204	3.68	62,536
12/30/14 12:20:00 PM EST	159	163	203	3.69	62,573
12/30/14 12:30:00 PM EST	157	160	203	3.69	62,409
12/30/14 12:40:00 PM EST	155	159	204	3.98	67,630
12/30/14 12:50:00 PM EST	153	157	204	3.98	67,593